

## **CE 310.06** Laminar flow reactor

<image>

## Learning objectives/experiments

- fundamentals of a saponification reaction
- continuous operation
- conversion depending on
  - retention time
  - ▶ temperature
  - concentration
- retention time distribution

#### Description

- reactor with laminar flow for connection to supply unit CE 310
- continuous operation
  transparent materials to observe
- the process
- isothermal operation
- determination of the conversion in a saponification reaction

Reactors with laminar flow are tubular reactors and are operated continuously. They allow analyses of chemical reactions under defined flow conditions with the characteristic retention time distribution.

CE 310.06 is part of a device series that enables experiments with different reactor types. In conjunction with the supply unit CE 310, it is possible to examine the function and behaviour of a reactor with laminar flow in continuous operation. The supply unit CE 310 has a heating water circuit as well as all necessary connections, pumps, tanks for reactants and a product tank. In combination with WL 110.20 Water Chiller and the supply unit CE 310 it is also possible to cool the reactors.

CE 310.06 is mounted onto the supply unit and held by two pins in position. Quick-release couplings enable easy connection of the reactor to the supply unit.

In continuous operation, two pumps on the supply unit deliver the reactants into the reactor. Due to the dimensions and possible volume flows laminar flow is formed. The product is formed by reaction of the reactants. The mixture of product and unconverted reactants leaves the reactor after a specific retention time through the upper end. The mixture is transported into a tank of the supply unit via an additional peristaltic pump.

The retention time of the reactants in the reactor is adjusted via the speed of the pumps on the supply unit.

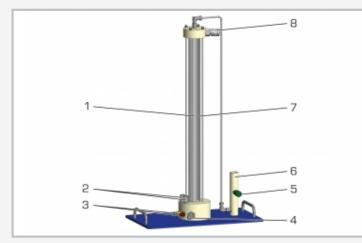
The conversion in the laminar flow reactor is determined by measuring the conductivity. A combined conductivity/temperature sensor is included in CE 310. Conductivity and temperature are digitally displayed on the switch cabinet of the supply unit. In addition, the measured values can be captured and processed with data acquisition software (included in CE 310).

G.U.N.T. Gerätebau GmbH, Hanskampring 15-17, D-22885 Barsbüttel, Telefon (040) 67 08 54-0, Fax (040) 67 08 54-42, Email sales@gunt.de, Web www.gunt.de We reserve the right to modify our products without any notifications. Page 1/3 - 10.2018

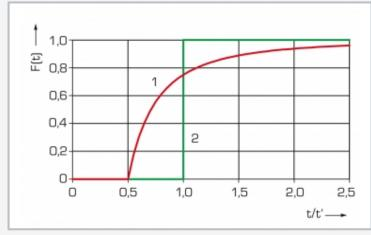


# CE 310.06

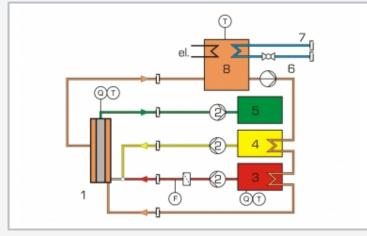




1 reactor with fixed bed, 2 air vessel, 3 reactants A/B supply, 4 water supply, 5 product drain, 6 sleeve for sensor for conductivity and temperature (included in CE 310), 7 double jacket for water, 8 water drain



1 laminar flow, 2 plug-flow; F(t) retention time cumulative curve, t time, t retention time



Process schematic with supply unit CE 310

1 laminar flow reactor, 2 peristaltic pump, 3 reactant A tank, 4 reactant B tank, 5 product tank, 6 water pump, 7 water connection, 8 water tank; Q conductivity, F flow rate, T temperature

### Specification

- [1] laminar flow reactor for connection to supply unit CE 310
- [2] air vessel for damping of pulsation
- [3] T-piece with nozzle for mixing the reactants
- [4] special inlet for reducing the inlet length
- [5] straight glass tube with laminar flow
- [6] transparent double jacket from PMMA for cooling and heating with CE 310 and WL 110.20
- [7] sensor for measuring the conductivity and temperature via CE 310
- [8] temperature control in the reactor via CE 310

### **Technical data**

Laminar flow reactor

■ inside diameter: 15mm

- height: 600mm
- material: glass

Water bath

- inside diameter: 45mm
- capacity: approx. 0,45L
- material: PMMA

LxWxH: 440x250x750mm Weight: approx. 10kg

Scope of delivery

1 laminar flow reactor



## **CE 310.06** Laminar flow reactor

Required accessories

083.31000 CE 310

Supply unit for chemical reactors

G.U.N.T. Gerätebau GmbH, Hanskampring 15-17, D-22885 Barsbüttel, Telefon (040) 67 08 54-0, Fax (040) 67 08 54-42, Email sales@gunt.de, Web www.gunt.de We reserve the right to modify our products without any notifications. Page 3/3 - 10.2018