

Thermoline Fundamentals of Heat Transfer

Overall didactic concept for targeted teaching on the fundamentals of heat transfer.

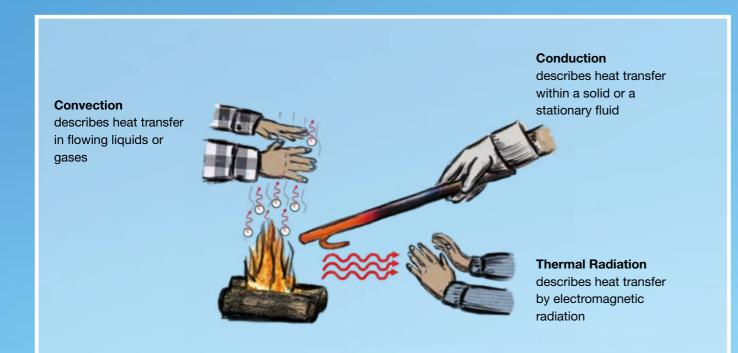
- accurate measurements
- software-controlled
- training software

The series for a simple introduction to a complex subject.

Overall Didactic Concept

Heat transfer between substances takes place whenever there is a temperature difference between these substances. This effect occurs constantly in everyday life.

Essentially there are three forms of heat transfer:



The different forms of heat transfer often occur together. The illustration of the fireplace shows all forms of heat transfer from a single heat source

Special experimental setups are required to investigate individual forms of heat transfer. The Thermoline series allows you to conduct experiments for a detached analysis of the various forms of heat transfer, thereby establishing the necessary fundamental knowledge of thermal energy transfer. Using our educationally beneficial overall concept, we help you teach the fundamentals of heat transfer.

Our innovative and powerful software is an integral part of the training system for visualising the thermal processes in the various forms of heat transfer.


The software enables a unique form of representation and helps students to conduct and evaluate experiments. The software deliberately helps to create a link between practice and theory.

To complete our overall didactic concept, every experimental unit of the Thermoline series includes multimedia training software which supports students in the preparation and follow-up of experiments. The training software enables independent learning of the theoretical fundamentals and, through explanatory texts, illustrations and moving images, contributes to understanding of the topic.





Thermoline: Mechanisms for Heat Transfer








WL 420 Heat Conduction in Metals

The upper region of metallic samples is heated by an electrical heater and the lower section is cooled by a Peltier element. This results in a heat flux from the hot side to the cold.

A certain temperature difference is required to maintain the heat flux, depending on the thermal conductivity and length of the sample. The temperature difference is measured and is an indicator for the thermal conductivity.

The various metallic materials make it possible to determine different thermal conductivities. Materials consisting of several layers can also be investigated. To do this, two different samples are arranged in series.










WL 422 Heat Conduction in Fluids



annular gap
 thermocouple
 cooling channels

cooling wate
fluid

The measurement of heat conduction in fluids is very demanding due to the relatively poor conductivity and associated low heat fluxes.

Two cylinders form the main component of the experimental unit: an electrically heated inner cylinder situated in a water-cooled outer cylinder.

There is a concentric annular gap between the two cylinders. This annular gap is filled with the fluid being studied. The heat conduction occurs from the inner cylinder, through the fluid to the outer cylinder.

The narrow annular gap prevents the formation of a convective heat flux and allows a relatively large pass-through area while at the same time providing a homogeneous temperature distribution.

This method allows the thermal conductivity of liquid and gaseous fluids to be investigated.






Learning objectives/experiments

- determine thermal conductivity in fluids
- determine thermal resistance of fluids

- interpret transient states during heating and cooling
- introduction to transient heat conduction with the block capacity model

2





Accurate measurement

- special shaping of the inner cylinder and the water flow in the outer cylinder result in a homogeneous temperature distribution
- the special structure of the experimental setup leads to low parasitic heat fluxes and low disturbance variables

Quickly reach the steady state


- Iow masses of inner and outer cylinder allow rapid heating
- patented pressure balancing piston allows constant pressure in the fluid when heating

WL 430 Heat Conduction and Convection


The experimental unit demonstrates the combination of heat conduction and convection using the example of a cooling fin. The typical temperature profile along a cooling fin is shown.

A metal round rod heated on one side serves as a model for the cooling fin. The heat is conducted through the round rod and dissipated to the ambient air. In addition to performing the experiment with still air (free convection), experiments can be performed with flowing air (forced convection) by using a fan.

Different materials and dimensions of the round rods as well as freely selectable flow velocities allow for a wide variation of the essential parameters.








Accurate temperature measurements

- active thermal insulation of the heater reduces unwanted heat fluxes
- minimum interference of the flow and temperature field thanks to components matched to each other

Optimum experiment conditions

 position of the sample in an open environment allows for optimum realisation of free convection in still air






WL 440 Free and Forced Convection

A vertical air duct in which the convection processes occur is the central component of the experimental unit. A fan draws in ambient air at the bottom end of the duct and guides it through the air duct.

Four different heating elements can be used in the air duct, which transfer their heat to the air. The heating elements have typical geometries such as tube bundle, flat plate or cylinder. The experimental unit is designed in a way that all of the heat introduced from the heating element is transferred to the air.

The experiments on these heating elements demonstrate how flow formation affects the heat transfer. Baffle blocks can be used to demonstrate the effects of turbulent flow on heat transfer.





Optimum incident flow to the heating elements

turbulence in the incident flow leads to improved heat dissipation in the more distant fluid layers

Quickly reach steady states

special design of the heating elements ensures rapid heating

Accurate measurement

- controlled mixing zone behind the heating elements for accurate measurements of the mean air temperature
- virtually all of the heat from the heating elements is transferred to the air





Incident flow of a flat plate



1 unhindered incident flow 2 incident flow hindered by baffle blocks



WL 460 Heat Transfer by Radiation

Experiments on heat radiation are demanding. In order to achieve sufficient radiant power, the radiating surfaces have to reach very high temperatures.

The main component of the experimental device is a thin, disc-shaped metal sample. One of different metallic samples is placed on a thermocouple and heated contact-free via a highly concentrated beam of light.

The thermal radiation emitted by the sample is measured by a thermopile. In order to be able to measure the radiation at different distances, the thermopile is mounted on a movable sled.







Good measuring results

- minimisation of heat conduction at the samples
- insensitive to thermal disturbances from the environment

Quick experiments

- rapid heating of the samples by intensive heat radiation and small sample dimensions
- rapid cooling of the sample

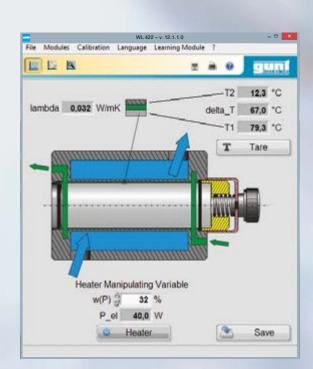


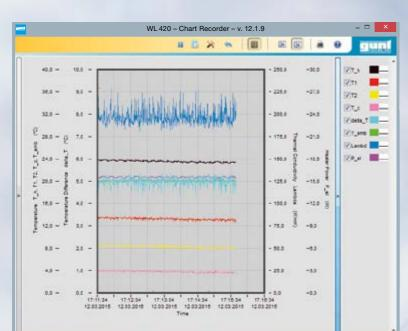



Operation and Data Acquisition

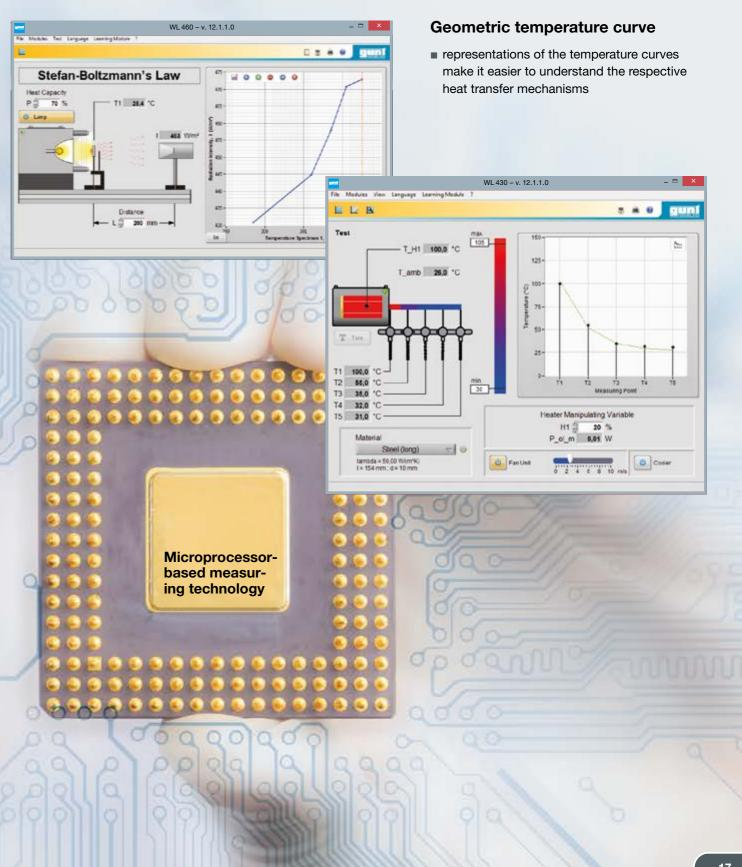
Operation

- simple operation of the system via the software
- adjust operating parameters via respective button icons
- check and read off measured values









Time dependency

- representation of the measured values as a function of time
- plot and log your own characteristics
- freely selectable form of presentation of the measured values
- measured values selection
- ▶ resolution
- ▶ colour
- ▶ time intervals



Operation and Data Acquisition

Network capability

- full network access to ongoing experiments by any number of external workstations

- Multi-window function



... any number of workstations with GUNT software with just a single licence




- behaviour of the system at the same time


Training Software An important component in addition to operation and data acquisition

Course in the fundamentals

Educationally thought-out and media-rich learning content in the field of heat transfer







Detailed thematic courses

- the various forms of heat transfer are explained
- independent preparation for handling the equipment

De Lange witche de Vilan grifar de Drawe ans wer

🔄 🛞 🚾 WL4xx\htmlde_Grundwissen_Wärmeübertra 🛛 🔎 + C 🔤 WL4xx\html\Gru	ndw Q ☆ @	(\$)) WL4xx/html/de_Grundwissen_Wärmeübertra	P - C WL4xx/html/Gr	undw በ ጎ ୧
		CONTRACTOR DE LA COMPANIA	-	
Sife kieuper be de schliger Arleicher at:	Grundwissen Warmeibertragung	Auswertung		
Närnecherfragung komst einer ba Terspruteräffentage ein Hetre grundezischer Assagen zur Härnechertegung sich korrect?	Der Begriff "Mannestron" gilt eine Besiegung ein Desengen ist an nur bei einen strannerben Transportmerterenan als der Konwelden von Bedeelerg.	Ette Insuper Teo de richtges Antecher an	Espetivik 42.5 %. Sie natien 12 von 16 indglichen Puritien erreicht.	
	As toher die Temperaturchteren eines Gegendandes zur Umpelsing, diets prüfer ist der Terlande Hammetrien.			
	2 Warne Belt anner on warn rach kat.	Wähnscherfregung kommt zunar bei Temperaturbillerangen ein. Imathe gruntbäldurban Ansagen zur Wähnsobertregung sind komstitt		Der Begriff "Warmeiten" göt eine Tenengung vor Deswegen til ei nur bei annen utstreeden Tamporhas; fammes alle der Konvektion von Besteuten:
	Es el nellt nightit, dass Warne isz über annen der Transportmecharesmen Warneleitung - Romeiton - Warneit allung divertagen and			CONTRACT Ja hitler die Tamperstantifferenz einen Gegenstanden zur Umgebung, met
	 Ut technischen Einrechtungen kann man Währen ein kall nach semin Belan. terietti. 			pathe at the factor distribution.
				List at acht mobiles, dass Warne nur über einen der Transporthestammen Warnendung - Kunetion - Warnenbaharp startigen wird.
De Wilmeinenge id alle Egymphaf de als Kinper hat solialé ar alle Temperatur der den abselan Nadjunki hat. Wedenk end dese Exergie Sedimet?	De Wartsemenge at strädings von der Masse Dabei til ist opsi, um wetchen Diuff as sollt fandel.			Ut the sector of
	II. Die Warmenenge eines Boffes ist abhängig von der Tempenatur.			
	 Die Umpelsingsteingerstar sit ausschlaggeband bei der Warmamange die in einem Kötger elleM. 	Die Wähnenenge ist eine Eigenschaft die ein Körper hat schalt er eine Tengenister soller den diroktein Naturell hat Wolderb wird diese Einerger textioner?		
	II: Die Warmenwege eines Böhles hat sich einzeltet, were die Form darch Ertmanten einzeltet werde.			De Wärmenerge sit abhängs vin der klesse. Dabei til sit opet, um estit hen Dulf en suit handel.
				De Warnamerge anna Skiffes si abhängig on der Tenperatur.
Manualadung finite and, were suit torte net over Temperaturt/Heren berthner.	E Tampendur til die Dewegung von Materialsackonen. Bis der Mittersakung wirt dem Rewegung auf die ungebande Materia startragen			De Ungeborgebergender til avsochlegationit bei der Nikmanange da a anath Könjar skold.
	III Wird einen Gargen hens Wighte zugstählt sich eintennen, si song de Warnenkung datz, dass sich de Tertgenatz ausgescht und nach einger Zeit an Richter einhelfich eit.			De Vitemenenge eines Diefen hat sich erdendet, were die Form darch Schwader anterder werte.
	Free Kanstlan topschad its Kanstlan als as in Free schored, Energies kination dut topper to de Prezi de team Kanatilia, index presents to valuerate Astern.	Witwestitung looki mit, som sich liefe nit erer for	r Temperatur Officienz Services	The second secon
Ranadilaet af der Wähneitangen mit anen atlemenden Talchen. Derprücker Sie die Auszagen				Wird even Koppe kerne Werne papelitet oder ertronnen, al singt de

Targeted review of the learning content

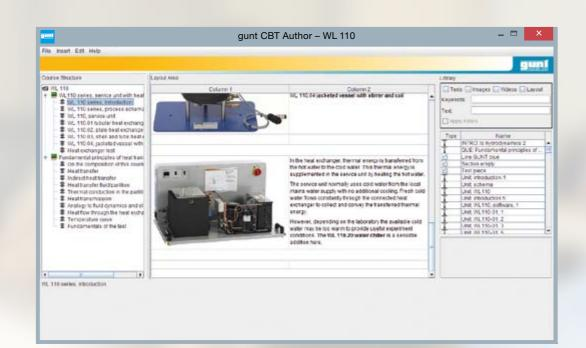
- allows learning progress to be checked discreetly and automatically
- detect weaknesses and provide targeted support



E-learning

- multi-media course on home PC
- flexibility thanks to learning at your own pace, anywhere and at any time
- increased motivation through originality and playful approach to learning material
- ideal complement to the classroom

Training Software An important component in addition to operation and data acquisition



Design freedom with integration of your own learning content via the authoring system

- no HTML knowledge required
- separate editor for creating the learning content
- intuitive operation
- targeted integration of specific learning content in the software structure
- creation of individual performance assessments
- integration of video clips and animated graphics

Who has understood the fundamentals of heat transfer, does not have to freeze any longer.

Benefits at a glance

- flexibility thanks to self-determination of the time, duration and location of the learning unit
- allows learning progress to be checked discreetly and automatically
- focus points can be repeated as often as required
- improves the workstation capacity of colleges




For years we have stood for the highest quality of our equipment and the accompanying instructional material.

Join us to take another step towards the future.




- targeted integration of your own learning content in the software structure
- integration of multimedia learning methodology in your student's day-to-day life

A Few Impressions An impression from the GUNT training centre









You can find more from thermal engineering and HVAC here:



Laboratory Planning

We offer a comprehensive product range of outstanding systems for engineering education.

3

From convenient experimental units for the classroom, to trainers for your laboratory and a variety of sophisticated experimental plants.

We will gladly help design your laboratory and we look forward to your enquiry.





The complete GUNT programme



Engineering mechanics and engineering design

- statics
- strength of materials
- dynamics
- machine dynamics
- engineering design
- materials testing



Mechatronics

- engineering drawing
- cutaway models
- dimensional metrology
- fasteners and machine parts
- manufacturing engineering
- assembly projects
- maintenance
- machinery diagnosis
- automation and process control engineering



Thermal engineering

- fundamentals of thermodynamics
- heat exchangers
- thermal fluid energy machines
- internal combustion engines
- refrigeration
- HVAC



Fluid mechanics

- steady flow
- transient flow
- flow around bodies
- components in piping systems and plant design
- turbomachines
- positive displacement machines
- hydraulic engineering



Process engineering

- mechanical process engineering
- thermal process engineering
- chemical process engineering
- biological process engineering
- water treatment



Energy & Environment

Energy

- solar energy
- hydropower and
- ocean energy
- wind power
- biomass
- geothermal energy
- energy systems
- energy efficiency in buildings

Contact

G.U.N.T. Gerätebau GmbH Hanskampring 15 - 17 22885 Barsbuettel Germany

+49 40 67 08 54 - 0 sales@gunt.de www.gunt.de



Environment

water

waste

air

soil

www.gunt.de